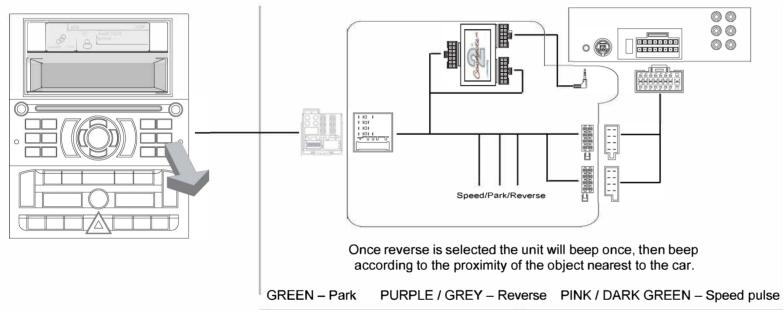
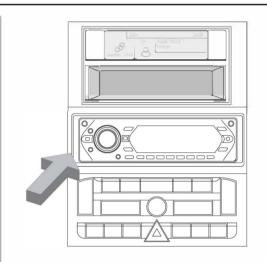
powered by

CHPG4C - Peugeot CAN-Bus Steering Wheel Control and parking sensor interface



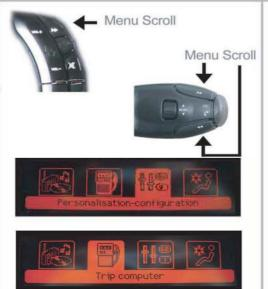




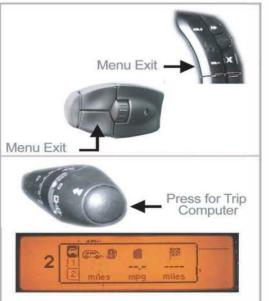












New MENU Navigation

Press 2 seconds







If the vehicle you have will not let you change the selected item, do the following: Firstly enter MENU mode as described on previous page.

Peugeot

- 1. Once in MENU mode HOLD SOURCE BUTTON for 3 seconds.
- 2. After 3 seconds the display will return to radio mode to acknowledge you have held the button.
- 3. Now the roll wheel can be used to increment / decrement the selected item.
- 4. Once power has been removed from the interface, it will default back to its original settings.

Citroen

- 1. Once in MENU mode HOLD ATT BUTTON for 3 seconds.
- 2. After 3 seconds the display will return to radio mode to acknowledge you have held the button.
- 3. Now the roll wheel can be used to increment / decrement the selected item.
- 4. Once power has been removed from the interface, it will default back to its original settings.